

BUILDING TRUST

PRODUCT DATA SHEET Sika AnchorFix®-3030

Epoxy high performance chemical anchoring adhesive

DESCRIPTION

Sika AnchorFix[®]-3030 is an epoxy resin based, 2-part, thixotropic, high performance anchoring adhesive for anchoring threaded rods and reinforcing bars in both cracked and un-cracked concrete dry or damp concrete.

USES

Sika AnchorFix[®]-3030 may only be used by experienced professionals.

Anchoring adhesive for fixing of non-expanding anchors in the following:

Structural work

- Rebar / steel reinforcement anchoring in new and refurbishment works
- Threaded rods
- Bolts and special fastening / fixing systems

Metalwork, carpentry

- Handrails, balustrades and supports
- Railings
- Window and door frames

Substrates

- Concrete (cracked and un-cracked)
- Hollow and solid masonry
- Wood
- Natural and reconstituted stone
- Solid rock

FEATURES

- Long open Time
- Can be used in damp concrete
- High load capacity
- ETA for anchoring in cracked concrete
- ETA for post installed rebar connections
- Seismic tested (C1 & C2)
- Suitable for contact with drinking water
- Fire resistant
- Styrene-free
- Good adhesion to substrate
- Shrinkage-free hardening
- Standard sealant guns can be used (300ml cartridge)
- Low emissions
- Low wastage

SUSTAINABILITY

 Conformity with LEED v2009 IEQc 4.1: Low-Emitting Materials - Adhesives and Sealants, Report No. G23807C_04

CERTIFICATES AND TEST REPORTS

- CE Marking and Declaration of Performance to ETAG 001 Part 1 - Anchors in general and Part 5 - Bonded anchors, used as European Assessment Document (EAD)
- CE Marking and Declaration of Performance to ETA 17/0694 - Bonded injection type anchor for use in cracked and uncracked concrete
- Fire Evaluation of Post Installed Rebar Connections CEN EN 1991-1-2, Sika AnchorFix®-3030, CSTB, Test report MRF 26072904/C

PRODUCT DATA SHEET Sika AnchorFix®-3030 April 2024, Version 02.02 020205010030000007

PRODUCT INFORMATION

Composition	Epoxy resin	
Packaging	300 ml standard single cartridge	12 cartridges per box Pallet: 75 boxes with 900 cartridges
	385 ml dual cartridge	12 cartridges per box Pallet: 70 boxes with 840 cartridges
	585 ml dual cartridge	12 cartridges per box Pallet: 56 boxes with 672 cartridges
	Refer to current price list for packa	ging variations.
Shelf life	24 months from date of production	l
Storage conditions		inal, unopened and undamaged sealed peratures between +10 °C and +25 °C.
Colour	Part A	Off white
	Part B	Grey
	A+B mixed	Light grey
Density	A+B mixed	~1,5 kg/l

SYSTEM INFORMATION

System structure	Ancillary products:	
	Sika AnchorFix [®] Cleaning Pump	
	Sika AnchorFix [®] Flexible Extensions	
	Sika AnchorFix [®] Hole Cleaning Brushes Hybrid	
	Sika AnchorFix [®] Hole Cleaning Brushes Steel	
	 Sika AnchorFix[®] Static Mixers -Nozzles 	
	Sika AnchorFix [®] Straight Extensions	
	 Sika AnchorFix[®] Perforated Sleeves 	

TECHNICAL INFORMATION

Compressive strength	~95 N/mm² (7 days, +20 °	C)	(ASTM D 695)
Flexural-strength	~45 N/mm² (7 days, +20 °	C)	(ASTM D 790)
Tensile strength	~23 N/mm² (7 days, +20 °	C)	(ASTM D 638)
Modulus of elasticity in tension	~5500 N/mm ² (7 days, +2	0 °C)	(ASTM D 638)
Service temperature	Long term Short term (1–2 hours)	-40 °C min. / +50 °C max. +70 °C	(ETAG 001, Part 5)

APPLICATION INFORMATION

Mixing ratio	Part A : Part B = 3 : 1 by volume
Layer thickness	~8 mm max
Sag flow	Non-sag, including overhead
Material temperature	+10 °C min. / +40 °C max.
Ambient air temperature	+5 °C min. / +40 °C max.
Dew point	Beware of condensation. Substrate temperature during application must be at least +3 °C above dew point.

PRODUCT DATA SHEET Sika AnchorFix®-3030 April 2024, Version 02.02 020205010030000007



Substrate temperature

Curing time

+5 °C min. /	/ +40 °C max.
--------------	---------------

Temperature	Open time - T _{gel}	Curing time - T _{cur}
+35 °C – +40 °C	6 minutes	2 hours
+30 °C – +35 °C	8 minutes	4 hours
+25 °C – +30 °C	12 minutes	6 hours
+20 °C – +25 °C	18 minutes	8 hours
+15 °C – +20 °C	25 minutes	12 hours
+10 °C – +15 °C	40 minutes	18 hours
+5 °C – +10 °C*	150 minutes	24 hours
+5 °C*	300 minutes	24 hours

* Minimum cartridge temperature: +10 °C

BASIS OF PRODUCT DATA

All technical data stated in this Data Sheet are based on laboratory tests. Actual measured data may vary due to circumstances beyond our control.

FURTHER INFORMATION

 For specific information on design refer to: Technical Documentation Sika Sika AnchorFix®-3030 870 43 18

IMPORTANT CONSIDERATIONS

 Natural / reconstituted stone and solid rock properties vary particular with regard to strength, composition and porosity. For each application, the suitability of Sika AnchorFix®-3030 must be tested for bond strength, surface staining and discoloration by first applying the product to a sample area before full project application.

ECOLOGY, HEALTH AND SAFETY

For information and advice on the safe handling, storage and disposal of chemical products, users shall refer to the most recent Safety Data Sheet (SDS) containing physical, ecological, toxicological and other safety-related data.

APPLICATION INSTRUCTIONS

SUBSTRATE QUALITY

Mortar and concrete must be at the required design strength.

Substrate tensile / compressive strengths (concrete, masonry, natural stone) must be confirmed by testing. The anchor hole must always be clean, dry, free from oil and grease etc.

Loose particles must be removed from the holes. Threaded rods and rebar's must be cleaned thoroughly and free from dirt, oil, grease, corrosion products or any other substances and particles which could affect adhesion.

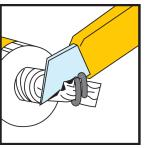
MIXING

Preparing cartridge: 300 ml

PRODUCT DATA SHEET Sika AnchorFix®-3030 April 2024, Version 02.02 020205010030000007



1. Unscrew and remove the cap

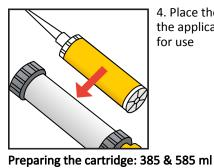


2. Cut the end off the protective film



3. Screw on the static mixer





4. Place the cartridge into the application gun ready for use

1.Unscrew the cap

2. Remove the cap

3. Screw on the static

mixer

when work is resumed, a new nozzle must be attached.

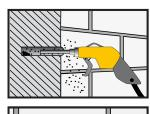
size

APPLICATION METHOD / TOOLS

Anchors in solid masonry/concrete





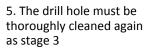


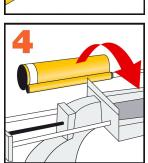
cleaned again as stage 2

1. Drill hole with an electric drill to the diameter and depth required. Drill hole diameter must be in accordance with anchor

2. The drill hole must be cleaned with oil free compressed air using an air lance, pressure: 6 Bar (90 psi). Start from the bottom of the hole and clean minimum 2 x until return air stream is free of dust

3. The drill hole must be thoroughly cleaned with the special steel brush (brush at least 2x). The diameter of the brush must be larger than the diameter of the drill hole 4. The drill hole must be





4. Place the cartridge into the application gun ready for use

When the work is interrupted the static mixer nozzle can remain on the cartridge after the gun pressure has been released. If the resin has hardened in the nozzle

 PRODUCT DATA SHEET

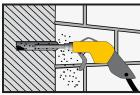
 Sika AnchorFix®-3030

 April 2024, Version 02.02

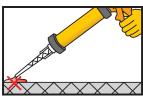
 020205010030000007

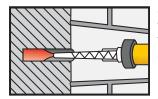


4/6



6. The drill hole must be cleaned again as stage 2 & 4

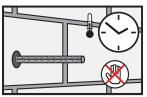




7. Pump gun at least 2 x until both parts are extruded as a one consistant colour. Do not use this material. Release the gun pressure and clean the static mixer opening with a cloth

8. Inject the adhesive into the drill hole, starting from the bottom and slowly pull out the static mixer while extruding the resin into the hole. Avoid entrapping air. For deep holes use extension tubing

9. Insert the anchor with a rotary motion into the filled drill hole within the adhesive open time. Some of the adhesive must flow out of the hole



10. During the resin hardening time the anchor must not be moved or loaded

Important Note: Anchors in hollow blocks: Use Sika AnchorFix[®]-1.

CLEANING OF EQUIPMENT

Clean all tools and application equipment with Sika[®] Colma Cleaner immediately after use. Hardened material can only be removed mechanically.

LOCAL RESTRICTIONS

Note that as a result of specific local regulations the declared data and recommended uses for this product may vary from country to country. Consult the local Product Data Sheet for exact product data and uses.

PRODUCT DATA SHEET Sika AnchorFix®-3030 April 2024, Version 02.02 020205010030000007



LEGAL NOTES

The information, and, in particular, the recommendations relating to the application and end-use of Sika products, are given in good faith based on Sika's current knowledge and experience of the products when properly stored, handled and applied under normal conditions in accordance with Sika's recommendations. In practice, the differences in materials, substrates and actual site conditions are such that no warranty in respect of merchantability or of fitness for a particular purpose, nor any liability arising out of any legal relationship whatsoever, can be inferred either from this information, or from any written recommendations, or from any other advice offered. The user of the product must test the product's suitability for the intended application and purpose. Sika reserves the right to change the properties of its products. The proprietary rights of third parties must be observed. All orders are accepted subject to our current terms of sale and delivery. Users must always refer to the most recent issue of the local Product Data Sheet for the product concerned, copies of which will be supplied on request.

SIKA MANUFACTURING NIGERIA LIMITED

10,Western Industrial Avenue, Isheri Riverview Estate Lagos - Ibadan Expressway, Ogun State NIGERIA Web: nga.sika.com

 Sika AnchorFix®-3030

 April 2024, Version 02.02

 020205010030000007

SikaAnchorFix-3030-en-NG-(04-2024)-2-2.pdf

